District	Balance July 1, 2018	Income	Subtotal	Total Expenditures	Balance Ju 30, 2019
CHARTER SCHOOL					
Academy of Dover	254,653	3,205,010	3,459,663	3,217,922	241
Alonso	875,416	8,549,519	9,424,935	8,236,641	1,188
Aspira Academy	2,145,999	12,619,063	14,765,062	13,372,736	1,392
Campus Comm	1,466,591	4,522,007	5,988,599	4,893,184	1,095
Charter of New Castle	1,348,243	10,833,392	12,181,634	11,037,432	1,144
Charter Sch of Wilm	4,269,880	9,918,790	14,188,670	9,397,620	4,791
DAPSS	53,781	1,122,446	1,176,227	1,154,768	21
Delaware Design	294,560	4,755,039	5,049,599	4,934,896	114
Delaware Military Academy	2,916,468	7,261,594	10,178,062	7,229,218	2,948
East Side	1,879,683	7,647,616	9,527,300	7,666,184	1,861
ECHS at DSU	547,023	4,391,494	4,938,517	4,227,928	710
First State Military	662,000	5,612,490	6,274,490	5,628,446	646
First State Montessori	1,670,050	7,859,189	9,529,239	7,801,845	1,727
Freire Charter School	727,464	7,262,722	7,990,186	7,099,331	890
Gateway Lab	1,614,341	4,927,900	6,542,242	4,880,216	1,662
Great Oaks Charter School	704,383	7,286,836	7,991,219	7,324,256	666
Kuumba	1,891,592	10,058,923	11,950,515	9,666,687	2,283
МОТ	6,260,853	15,843,892	22,104,746	15,420,891	6,683
Newark Charter	14,524,421	34,111,884	48,636,305	32,165,879	16,470
Odyssey Charter	3,694,841	25,334,902	29,029,743	24,737,647	4,292
Positive Outcomes	1,588,415	3,659,980	5,248,395	3,433,032	1,815
Providence Creek	2,498,656	7,636,515	10,135,172	7,543,530	2,591
Sussex Academy	2,216,965	9,149,897	11,366,862	8,962,606	2,404
Thomas Edison	2,591,594	9,569,783	12,161,377	8,981,917	3,179
CHARTER SCHOOL TOTALS	56,697,872	223,140,886	279,838,758	219,014,811	60,823

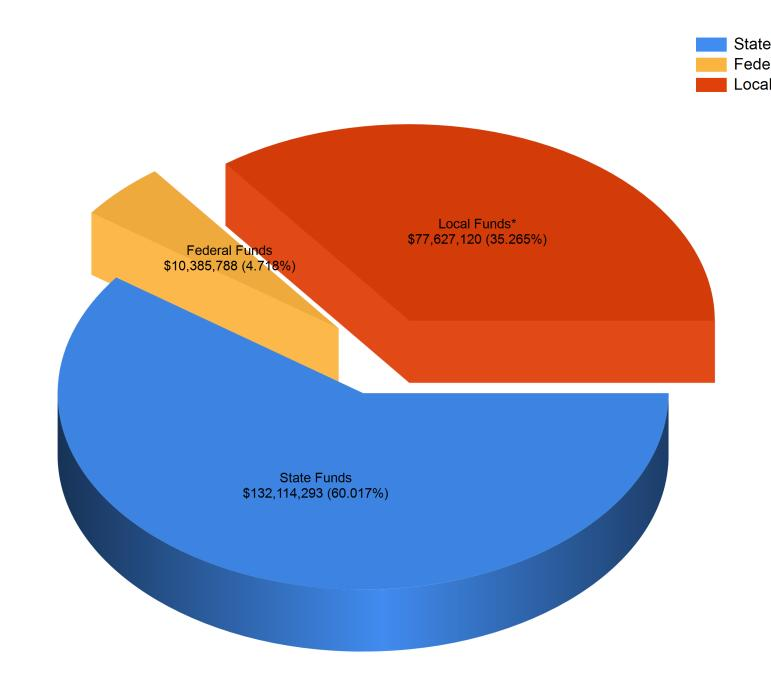
#### TABLE 29 INCOME,EXPENSE AND BALANCES BY CHARTER SCHOOL 2018-2019

Source: LEAs' Annual Financial Statement to DOE Finance

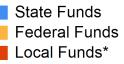
### ce June 2019

241,741 1,188,294 1,392,326 1,095,415 1,144,202 4,791,050 21,458 114,703 2,948,844 1,861,115 710,589 646,044 1,727,394 890,855 1,662,026 666,963 2,283,828 6,683,855 6,470,426 4,292,097 1,815,363 2,591,642 2,404,256 3,179,461 0,823,947

### Figure 54 Sources of Educational Revenue in Delaware (2018-2019)



\*Excludes "Within State Tuition" \*Percentage totals may vary due to rounding



			2018-20	19				
		Revenue Re	eceipts		Non	revenue Receipts	S	Total
District	State	Federal	Local	Total	State	Local	Total	Income
CHARTER SCHOOL								
Academy of Dover	2,307,098	252,691	593,299	3,153,088	51,922	0	51,922	3,205,010
Alonso	4,715,410	558,719	3,180,275	8,454,405	95,115	0	95,115	8,549,519
Aspira Academy	6,965,656	520,933	4,989,394	12,475,982	143,080	0	143,080	12,619,063
Campus Comm	3,445,636	262,669	733,232	4,441,538	80,470	0	80,470	4,522,007
Charter of New Castle	5,507,190	1,223,826	3,958,376	10,689,392	144,000	0	144,000	10,833,392
Charter Sch of Wilm	5,803,085	172,677	3,761,846	9,737,608	181,182	0	181,182	9,918,790
DAPSS	1,112,461	-2,550	12,535	1,122,446	0	0	0	1,122,446
Delaware Design	2,476,967	248,437	1,971,526	4,696,930	58,109	0	58,109	4,755,039
Delaware Military Academy	4,202,572	154,209	2,795,526	7,152,308	109,286	0	109,286	7,261,594
East Side	3,772,272	728,918	3,064,163	7,565,353	82,263	0	82,263	7,647,616
ECHS at DSU	2,995,262	227,374	1,089,427	4,312,062	79,432	0	79,432	4,391,494
First State Military	3,929,672	201,080	1,402,379	5,533,131	79,359	0	79,359	5,612,490
First State Montessori	4,673,377	196,585	2,891,033	7,760,994	98,195	0	98,195	7,859,189
Freire Charter School	3,620,529	720,578	2,840,896	7,182,003	80,719	0	80,719	7,262,722
Gateway Lab	3,060,167	171,032	1,653,434	4,884,634	43,266	0	43,266	4,927,900
Great Oaks Charter School	3,445,088	754,416	2,999,878	7,199,381	87,455	0	87,455	7,286,836
Kuumba	5,200,592	991,178	3,729,048	9,920,818	138,105	0	138,105	10,058,923
МОТ	11,215,394	288,018	4,093,391	15,596,803	247,089	0	247,089	15,843,892
Newark Charter	19,858,210	553,292	13,249,177	33,660,678	451,206	0	451,206	34,111,884
Odyssey Charter	13,857,449	521,882	10,638,493	25,017,824	317,078	0	317,078	25,334,902
Positive Outcomes	2,880,010	88,777	659,682	3,628,468	31,512	0	31,512	3,659,980
Providence Creek	5,616,225	266,393	1,622,711	7,505,328	131,187	0	131,187	7,636,515
Sussex Academy	6,370,684	195,314	2,439,753	9,005,751	144,146	0	144,146	9,149,897
Thomas Edison	5,083,288	1,089,342	3,257,647	9,430,277	139,506	0	139,506	9,569,783
CHARTER SCHOOL TOTALS	132,114,293	10,385,788	77,627,120	220,127,201	3,013,685	0	3,013,685	223,140,886

#### TABLE 30 INCOME SOURCES BY CHARTER SCHOOL 2018-2019

Source: LEAs' Annual Financial Statement to DOE Finance

	2018-2019
	Total
District	State
CHARTER SCHOOLS	
Academy of Dover	2,307,098
Alonso	4,715,410
Aspira Academy	6,965,656
Campus Comm	3,445,636
Charter of New Castle	5,507,190
Charter Sch of Wilm	5,803,085
DAPSS	1,112,461
Delaware Design	2,476,967
Delaware Military Academy	4,202,572
East Side	3,772,272
ECHS at DSU	2,995,262
First State Military	3,929,672
First State Montessori	4,673,377
Freire Charter School	3,620,529
Gateway Lab	3,060,167
Great Oaks Charter School	3,445,088
Kuumba	5,200,592
MOT	11,215,394
Newark Charter	19,858,210
Odyssey Charter	13,857,449
Positive Outcomes	2,880,010
Providence Creek	5,616,225
Sussex Academy	6,370,684
Thomas Edison	5,083,288
CHARTER SCHOO	DL TOTALS 132,114,293

### TABLE 31 REVENUE RECEIPTS STATE APPROPRIATIONS FOR CHARTER SCHOOLS 2018-2019

\*Academic Excellence Option Only. \*\* Related Services is Contractual Option Only. Row totals may vary due to rounding. Source: LEAs' Annual Financial Statement to DOE Finance

		FE	DERAL SOURCES 2018-2019	
	IASA	IDEA-B	IDEA-B	IASA
District	Title I	Basic	Pre-School	Title II
CHARTER SCHOOL				
Academy of Dover	156,115	45,271	1,406	47,906
Alonso	305,210	96,805	3,521	87,745
Aspira Academy	212,744	154,069	585	41,188
Campus Comm	127,158	78,826	0	8,393
Charter of New Castle	468,398	143,866	618	77,468
Charter Sch of Wilm	15,750	128,366	0	18,562
DAPSS	0	-2,550	0	0
Delaware Design	145,735	50,931	0	29,772
Delaware Military Academy	17,501	95,917	0	24,801
East Side	373,779	85,322	1,597	10,421
ECHS at DSU	120,031	68,461	0	18,300
First State Military	82,436	57,407	0	43,590
First State Montessori	83,325	95,346	0	6,563
Freire Charter School	249,491	127,687	0	42,823
Gateway Lab	58,636	59,281	0	33,115
Great Oaks Charter School	218,098	85,709	0	113,078
Kuumba	461,418	156,754	3,305	30,462
МОТ	22,949	212,402	791	32,110
Newark Charter	90,606	361,466	6,682	57,580
Odyssey Charter	225,639	254,476	403	30,381
Positive Outcomes	38,948	30,802	0	9,027
Providence Creek	135,350	86,740	1,944	36,852
Sussex Academy	28,320	109,091	0	21,000
Thomas Edison	475,959	113,282	0	90,259
CHARTER SCHOOL TOTALS	4,113,595	2,695,725	20,852	911,398

TABLE 32 REVENUE RECEIPTS FOR CHARTER SCHOOLS FEDERAL SOURCES

	20	018-2019		
	Vocational			Total
District	Education	Nutrition	Other	Federal
CHARTER SCHOOL				
Academy of Dover	0	0	1,993	252,691
Alonso	0	0	65,437	558,719
Aspira Academy	0	0	112,346	520,933
Campus Comm	8,276	0	40,017	262,669
Charter of New Castle	0	0	533,475	1,223,826
Charter Sch of Wilm	0	0	10,000	172,677
DAPSS	0	0	0	-2,550
Delaware Design	5,000	0	17,000	248,437
Delaware Military Academy	12,163	0	3,827	154,209
East Side	0	0	257,799	728,918
ECHS at DSU	8,946	0	8,500	227,374
First State Military	7,015	0	10,631	201,080
First State Montessori	0	0	0	196,585
Freire Charter School	0	0	300,577	720,578
Gateway Lab	0	0	0	171,032
Great Oaks Charter School	0	0	337,531	754,416
Kuumba	0	0	339,239	991,178
MOT	7,944	0	11,822	288,018
Newark Charter	26,957	0	10,000	553,292
Odyssey Charter	10,982	0	0	521,882
Positive Outcomes	0	0	10,000	88,777
Providence Creek	0	0	5,507	266,393
Sussex Academy	9,602	0	27,301	195,314
Thomas Edison	0	0	409,843	1,089,342
CHARTER SCHOOL TOTALS	96,885	0	2,512,846	10,385,788

# TABLE 32 (CONTINUED) REVENUE RECEIPTS FOR CHARTER SCHOOLS FEDERAL SOURCES 2018-2019

		LOC	2018-2019			
			Cur	rent Expenses		
	Current	Tuition	Interest	Rent	Athletic	
District	Operations	Incoming	Received	Income	Funds	Other
CHARTER SCHOOL						
Academy of Dover	0	362,489	6,219	0	0	0
Alonso	0	2,542,049	28,944	0	0	0
Aspira Academy	3,403,701	119,834	0	0	1,465,859	0
Campus Comm	0	536,716	23,314	0	0	0
Charter of New Castle	0	2,807,848	26,228	0	0	0
Charter Sch of Wilm	0	3,374,255	94,454	0	115,624	0
DAPSS	0	0	156	2,125	0	0
Delaware Design	1,375,258	0	10,456	0	0	0
Delaware Military Academy	0	2,050,341	49,088	0	0	0
East Side	0	2,125,658	37,212	0	0	0
ECHS at DSU	0	0	9,081	0	0	0
First State Military	0	978,742	17,700	0	0	0
First State Montessori	2,548,842	0	43,272	0	0	0
Freire Charter School	0	2,225,078	26,920	0	0	0
Gateway Lab	0	0	32,570	0	0	0
Great Oaks Charter School	2,196,491	0	25,814	0	0	0
Kuumba	0	2,987,649	43,953	0	0	0
МОТ	0	2,950,034	132,298	0	0	0
Newark Charter	0	11,222,263	307,202	61,879	133,392	0
Odyssey Charter	7,548,810	0	98,898	0	0	0
Positive Outcomes	0	467,342	27,698	50,700	0	0
Providence Creek	0	864,639	45,626	7,762	30,757	673,926
Sussex Academy	0	1,781,140	52,230	52,510	8,868	0
Thomas Edison	0	3,033,717	47,540	0	1,650	0
CHARTER SCHOOL TOTAL	17,073,103	40,429,795	1,186,873	174,976	1,756,149	673,926

TABLE 33
<b>REVENUE RECEIPTS FOR CHARTER SCHOOLS</b>
LOCAL SOURCES
2018 2010

Row totals may vary due to rounding. Source: LEAs' Annual Financial Statement to DOE Financeinance

Total

368,709 2,570,993 4,989,394 560,030 2,834,075 3,584,334 2,281 1,385,714 2,099,429 2,162,870 9,081 996,442 2,592,114 2,251,998 32,570 2,222,305 3,031,601 3,082,332 11,724,736 7,647,709 545,740 0 1,894,747 3,082,906 59,672,110

		LOCAL SOL 2018-20					
			Otl	her Than Curre	ent Expenses		
				Interest			Net
	Tuition	Debt	Co	nstruction	Minor	Total	Revenue
District	Outgoing	Service		Fund	Capital	Other	Receipts
CHARTER SCHOOLS							
Academy of Dover	0		0	0	0	0	593,2
Alonso	0		0	0	0	0	3,180,2
Aspira Academy	0		0	0	0	0	4,989,3
Campus Comm	0		0	0	0	0	733,2
Charter of New Castle	0		0	0	0	0	3,958,3
Charter Sch of Wilm	0		0	0	0	0	3,761,8
DAPSS	0		0	0	0	0	12,5
Delaware Design	0		0	0	0	0	1,971,5
Delaware Military Academy	0		0	0	0	0	2,795,5
East Side	0		0	0	0	0	3,064,7
ECHS at DSU	0		0	0	0	0	1,089,4
First State Military	0		0	0	0	0	1,402,3
First State Montessori	0		0	0	0	0	2,891,0
Freire Charter School	0		0	0	0	0	2,840,8
Gateway Lab	0		0	0	0	0	1,653,4
Great Oaks Charter School	0		0	0	0	0	2,999,8
Kuumba	0		0	0	0	0	3,729,0
МОТ	0		0	0	0	0	4,093,3
Newark Charter	0		0	0	0	0	13,249,7
Odyssey Charter	0		0	0	0	0	10,638,4
Positive Outcomes	0		0	0	0	0	659,6
Providence Creek	0		0	0	0	0	1,622,7
Sussex Academy	0		0	0	0	0	2,439,7
Thomas Edison	0		0	0	0	0	3,257,6
CHARTER SCHOOL TOTAL	0		0	0	0	0	77,627,1

### TABLE 33 (CONTINUED) REVENUE RECEIPTS FOR CHARTER SCHOOLS LOCAL SOURCES

Source: LEAs' Annual Financial Statement to DOE Finance

### et enue eipts

593,299 8,180,275 1,989,394 733,232 3,958,376 8,761,846 12,535 ,971,526 2,795,526 3,064,163 ,089,427 ,402,379 2,891,033 2,840,896 1,653,434 2,999,878 3,729,048 1,093,391 3,249,177 ),638,493 659,682 ,622,711 2,439,753 3,257,647 627,120

						LOCAL RI	EVENUE				State,Federa
		State	Federal	Cu	Irrent Expens	es	Other Tha	n Current Ex	kpenses	Local****	Local
		Revenue	Revenue			Other**	Tuition	Debt		Revenue	Revenue
District	Enrollment	Total	Total	Taxes	In-Tuition	Sources	Outgoing	Service	Other***	Total	Total
CHARTER SCHOOL											
Academy of Dover	272	8,482	929	0	1,333	23	0	0	0	2,181	11,59
Alonso	603	7,820	927	0	4,216	48	0	0	0	5,274	14,02
Aspira Academy	785	8,873	664	4,336	153	1,867	0	0	0	6,356	15,89
Campus Comm	408	8,445	644	0	1,315	57	0	0	0	1,797	10,88
Charter of New Castle	763	7,218	1,604	0	3,680	34	0	0	0	5,188	14,01
Charter Sch of Wilm	972	5,970	178	0	3,471	216	0	0	0	3,870	10,01
DAPSS	0	0	0	0	0	0	0	0	0	0	
Delaware Design	302	8,202	823	4,554	0	35	0	0	0	6,528	15,55
Delaware Military Academy	581	7,233	265	0	3,529	84	0	0	0	4,812	12,31
East Side	422	8,939	1,727	0	5,037	88	0	0	0	7,261	17,92
ECHS at DSU	393	7,622	579	0	0	23	0	0	0	2,772	10,97
First State Military	436	9,013	461	0	2,245	41	0	0	0	3,216	12,69
First State Montessori	560	8,345	351	4,552	0	77	0	0	0	5,163	13,85
Freire Charter School	479	7,559	1,504	0	4,645	56	0	0	0	5,931	14,99
Gateway Lab	172	17,792	994	0	0	189	0	0	0	9,613	28,39
Great Oaks Charter School	441	7,812	1,711	4,981	0	59	0	0	0	6,802	16,32
Kuumba	661	7,868	1,500	0	4,520	66	0	0	0	5,642	15,00
МОТ	1,314	8,535	219	0	2,245	101	0	0	0	3,115	11,87
Newark Charter	2,386	8,323	232	0	4,703	211	0	0	0	5,553	14,10
Odyssey Charter	1,803	7,686	289	4,187	0	55	0	0	0	5,900	13,87
Positive Outcomes	120	24,000	740	0	3,895	653	0	0	0	5,497	30,23
Providence Creek	690	8,139	386	0	1,253	1,099	0	0	0	2,352	10,87
Sussex Academy	795	8,013	246	0	2,240	143	0	0	0	3,069	11,32
Thomas Edison	730	6,963	1,492	0	4,156	67	0	0	0	4,463	12,91
CHARTER SCHOOL TOTAL	. 16,088	8,212	646	1,061	2,513	236	0	0	0	4,825	13,68

TABLE 34 CHARTER SCHOOL REVENUE RECEIPTS PER PUPIL BASED ON SEPTEMBER 30, 2018 ENROLLMENT 2018-2019

\*Part-time students are excluded from totals. \*\*Includes interest, rent, athletic funds and other. \*\*\*Interest for construction and minor capital improvements. \*\*\*\*Local revenue receipts adjusted for Within State tuition. Note: State Revenue includes school construction funding provided through General Funds rather than through the sale of bonds. Row totals may vary due to rounding. Source: Technology Operations

						LOCAL R	EVENUE				State,Federal
		State	Federal	For	Current Exper	nses	For Other Th	han Current	Expenses	Local****	Local
		Revenue	Revenue			Other**	Tuition	Debt		Revenue	Revenue
District	ADA	Total	Total	Taxes	In-Tuition	Sources	Outgoing	Service	Other***	Total	Total
CHARTER SCHOOL											
Academy of Dover	254	9,083	995	0	1,427	24	0	0	0	2,336	2,336
Alonso	597	7,899	936	0	4,258	48	0	0	0	5,327	5,327
Aspira Academy	778	8,953	670	4,375	154	1,884	0	0	0	6,413	6,413
Campus Comm	385	8,950	682	0	1,394	61	0	0	0	1,904	1,904
Charter of New Castle	722	7,628	1,695	0	3,889	36	0	0	0	5,483	5,483
Charter Sch of Wilm	939	6,180	184	0	3,593	224	0	0	0	4,006	4,006
DAPSS	26	42,787	-98	0	0	88	0	0	0	482	482
Delaware Design	244	10,152	1,018	5,636	0	43	0	0	0	8,080	8,080
Delaware Military Academy	551	7,627	280	0	3,721	89	0	0	0	5,074	5,074
East Side	424	8,897	1,719	0	5,013	88	0	0	0	7,227	7,227
ECHS at DSU	356	8,414	639	0	0	26	0	0	0	3,060	3,060
First State Military	430	9,139	468	0	2,276	41	0	0	0	3,261	3,261
First State Montessori	533	8,768	369	4,782	0	81	0	0	0	5,424	5,424
Freire Charter School	469	7,720	1,536	0	4,744	57	0	0	0	6,057	6,057
Gateway Lab	159	19,246	1,076	0	0	205	0	0	0	10,399	10,399
Great Oaks Charter School	386	8,925	1,954	5,690	0	67	0	0	0	7,772	7,772
Kuumba	625	8,321	1,586	0	4,780	70	0	0	0	5,966	5,966
МОТ	1,274	8,803	226	0	2,316	104	0	0	0	3,213	3,213
Newark Charter	2,305	8,615	240	0	4,869	218	0	0	0	5,748	5,748
Odyssey Charter	1,729	8,015	302	4,366	0	57	0	0	0	6,153	6,153
Positive Outcomes	104	27,692	854	0	4,494	754	0	0	0	6,343	6,343
Providence Creek	657	8,548	405	0	1,316	1,154	0	0	0	2,470	2,470
Sussex Academy	746	8,540	262	0	2,388	152	0	0	0	3,270	3,270
Thomas Edison	694	7,325	1,570	0	4,371	71	0	0	0	4,694	4,694
CHARTER SCHOOL TOTAL	15,387	8,586	675	1,110	2,628	246	0	0	0	5,045	14,306

TABLE 35 CHARTER SCHOOLS REVENUE RECEIPTS PER PUPIL BASED ON AVERAGE DAILY ATTENDANCE (ADA) 2018-2019

\*Part-time students are excluded from totals. \*\*Includes interest, rent, athletic funds and other. \*\*\*Interest for construction and minor capital improvements. \*\*\*\*Local revenue receipts adjusted for Within State tuition (\$3,198,736). Note: State Revenue includes school construction funding provided through General Funds rather than through the sale of bonds. Row totals may vary due to rounding. Source: Technology Operations

		Sale of Bonds				Local		Total	
—				Other	Sale of	Insurance	Other	Nonrevenue	
District	State	State Local		State	Property	Adjustments	Nonrevenue	Receipts	
CHARTER SCHOOL									
Academy of Dover	51,922	0	51,922	0		0 0	0	51,922	
Alonso	95,115	0	95,115	0		0 0	0	95,115	
Aspira Academy	143,080	0	143,080	0		0 0	0	143,080	
Campus Comm	80,470	0	80,470	0		0 0	0	80,470	
Charter of New Castle	144,000	0	144,000	0		0 0	0	144,000	
Charter Sch of Wilm	181,182	0	181,182	0		0 0	0	181,182	
DAPSS	0	0	0	0		0 0	0	(	
Delaware Design	58,109	0	58,109	0		0 0	0	58,109	
Delaware Military Academy	109,286	0	109,286	0		0 0	0	109,286	
East Side	82,263	0	82,263	0		0 0	0	82,263	
ECHS at DSU	79,432	0	79,432	0		0 0	0	79,432	
First State Military	79,359	0	79,359	0		0 0	0	79,359	
First State Montessori	98,195	0	98,195	0		0 0	0	98,195	
Freire Charter School	80,719	0	80,719	0		0 0	0	80,719	
Gateway Lab	43,266	0	43,266	0		0 0	0	43,266	
Great Oaks Charter School	87,455	0	87,455	0		0 0	0	87,455	
Kuumba	138,105	0	138,105	0		0 0	0	138,105	
МОТ	247,089	0	247,089	0		0 0	0	247,089	
Newark Charter	451,206	0	451,206	0		0 0	0	451,206	
Odyssey Charter	317,078	0	317,078	0		0 0	0	317,078	
Positive Outcomes	31,512	0	31,512	0		0 0	0	31,512	
Providence Creek	131,187	0	131,187	0		0 0	0	131,187	
Sussex Academy	144,146	0	144,146	0		0 0	0	144,146	
Thomas Edison	139,506	0	139,506	0		0 0	0	139,506	
CHARTER SCHOOL TOTAL	3,013,685	0	3,013,685	0		0 0	0	3,013,685	

## TABLE 36 NONREVENUE RECEIPTS FOR CHARTER SCHOOLS 2018-2019

	SUMMAF	RY BY CHARTE 2018-2019	R SCHOOL		
District	Current Expenses	Adult Non-Public	Facilities Construction	Debt Service	Total Expenses
CHARTER SCHOOL					
Academy of Dover	3,217,922	0	0	0	3,217,922
Alonso	8,121,128	0	0	115,513	8,236,641
Aspira Academy	13,372,736	0	0	0	13,372,736
Campus Comm	4,557,463	0	0	335,721	4,893,184
Charter of New Castle	10,798,519	0	0	238,913	11,037,432
Charter Sch of Wilm	9,367,561	30,059	0	0	9,397,620
DAPSS	1,154,768	0	0	0	1,154,768
Delaware Design	4,934,896	0	0	0	4,934,896
Delaware Military Academy	6,129,872	0	0	1,099,346	7,229,218
East Side	7,666,184	0	0	0	7,666,184
ECHS at DSU	4,044,055	0	0	183,874	4,227,928
First State Military	5,437,871	0	0	190,575	5,628,446
First State Montessori	7,801,845	0	0	0	7,801,845
Freire Charter School	7,099,331	0	0	0	7,099,331
Gateway Lab	4,880,216	0	0	0	4,880,216
Great Oaks Charter School	7,324,256	0	0	0	7,324,256
Kuumba	9,666,687	0	0	0	9,666,687
МОТ	14,213,275	0	302,774	904,842	15,420,891
Newark Charter	29,983,085	2,505	275,289	1,905,000	32,165,879
Odyssey Charter	21,975,428	0	0	2,762,219	24,737,647
Positive Outcomes	3,285,202	0	0	147,830	3,433,032
Providence Creek	7,543,530	0	0	0	7,543,530
Sussex Academy	8,962,606	0	0	0	8,962,606
Thomas Edison	8,981,917	0	0	0	8,981,917
CHARTER SCHOOL TOTAL	210,520,352	32,564	578,063	7,883,833	219,014,811

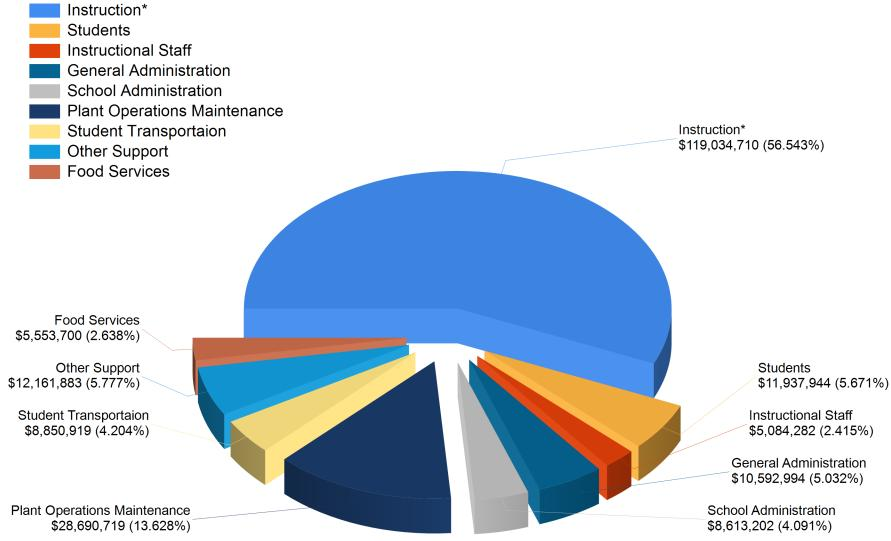
### TABLE 37 TOTAL EXPENSES SUMMARY BY CHARTER SCHOOL 2018-2019

Note: Current Expenses and Total Expenses Adjusted For Within State Tuition (\$3,198,736). Row totals may vary due to rounding. Source: LEAs' Annual Financial Statement to DOE Finance

## TABLE 38 CURRENT EXPENSES SUMMARY BY CHARTER SCHOOL

				Su	pport Services	6				Net
	Net		Instruct.	General	School	Operation	Student	Other	Food	Current
District	Instruction	Students	Staff	Admin.	Admin.	& Maint.	Trans.	Support	Services	Expense
CHARTER SCHOOL										
Academy of Dover	1,410,618	223,413	0	290,120	0	845,032	0	165,218	283,521	3,217,
Alonso	3,951,869	523,676	83,598	1,828	794,998	1,488,601	595,295	249,517	431,747	8,121
Aspira Academy	9,270,642	1,310,329	109,782	511,724	0	1,340,236	0	159,087	670,935	13,372
Campus Comm	2,369,369	127,571	69,949	665,271	0	830,746	214,946	124,508	155,104	4,557
Charter of New Castle	4,170,480	257,625	1,188,565	1,396,302	0	2,818,319	0	457,006	510,222	10,798
Charter Sch of Wilm	6,860,919	212,663	197,793	1,127,602	0	24,379	0	944,205	0	9,367
DAPSS	798,447	51,278	0	7,133	0	238,558	0	35,905	23,446	1,154
Delaware Design	3,320,468	394,304	0	25,161	37,795	943,311	0	114,302	99,555	4,934
Delaware Military Academy	427,313	178,989	0	23,814	0	578,717	0	4,854,085	66,954	6,129
East Side	3,537,024	412,157	853,248	1,478,599	0	621,955	0	483,750	279,451	7,666
ECHS at DSU	2,031,187	360,350	117,607	0	462,434	86,257	799,677	74,773	111,770	4,044
First State Military	3,170,686	261,860	196,326	0	461,218	563,609	576,250	43,040	164,881	5,437
First State Montessori	4,536,295	369,637	104,341	35,046	566,660	1,621,260	428,242	108,189	32,175	7,801
Freire Charter School	2,807,274	632,934	0	27,434	1,116,795	2,094,710	0	189,443	230,742	7,099
Gateway Lab	2,381,801	688,410	66,826	55,998	507,857	871,396	211,894	87,756	8,277	4,880
Great Oaks Charter School	2,115,048	344,800	0	1,317,441	359,881	2,329,292	518,422	339,371	0	7,324
Kuumba	6,471,620	189,467	0	10,848	0	1,592,722	473,656	928,373	0	9,666
МОТ	8,456,081	826,021	655,033	9,727	671,410	1,235,767	1,446,444	370,076	542,716	14,213
Newark Charter	21,139,402	1,125,536	357,536	480,461	1,519,511	2,261,645	2,289,257	308,367	501,370	29,983
Odyssey Charter	13,833,649	1,563,161	185,571	2,651,570	0	955,363	1,283,109	495,057	1,007,949	21,975
Positive Outcomes	1,848,397	280,804	756	346,727	337,378	201,055	13,727	178,894	77,463	3,285
Providence Creek	3,838,478	735,194	897,352	128,609	12,304	993,848	0	694,765	242,980	7,543
Sussex Academy	5,752,130	279,771	0	1,578	0	2,139,123	0	750,587	39,417	8,962
Thomas Edison	4,535,512	587,992	0	0	1,764,960	2,014,819	0	5,607	73,026	8,981
CHARTER SCHOOL TOTAL	119,034,710	11,937,944	5,084,282	10,592,994	8,613,202	28,690,719	8,850,919	12,161,883	5,553,700	210,520,

### Figure 56 Actual Expenses Delaware School Finance (2018-2019)



Source: Technology Operations \*Percentage totals may vary due to rounding

				Tuition	Tuition				
		Empoyee	Contracted	(Outside	(LEAs Within	<b>-</b>	Capital	Other	Total
District	Salaries	Benefits	Services	State)	State)	Supplies	Outlay	Expenses	
CHARTER SCHOOL	054.044	445 740	0			110.001	500	0	4 440 040
Academy of Dover	851,011	445,716	0	0		113,361	530	0	1,410,618
Alonso	2,110,436	1,016,431	45,768	0		264,899	38,504	475,831	3,951,869
Aspira Academy	5,047,272	2,792,654	372,044	0		383,395	89,156	586,121	9,270,642
Campus Comm	1,431,500	775,859	24,161	0	0	120,825	14,474	2,549	2,369,369
Charter of New Castle	2,523,183	1,249,723	223,965	0	0	162,888	0	10,722	4,170,480
Charter Sch of Wilm	4,088,510	1,908,996	232,478	0	0	279,083	60	351,793	6,860,919
DAPSS	459,369	205,400	39,528	0	0	53,499	40,579	73	798,447
Delaware Design	2,083,385	1,027,357	58,767	0	0	142,351	0	8,609	3,320,468
Delaware Military Academy	0	0	182,849	0	0	184,067	0	60,396	427,313
East Side	2,119,281	999,969	88,035	0	0	284,929	0	44,810	3,537,024
ECHS at DSU	1,018,653	516,505	270,031	0	0	210,961	0	15,036	2,031,187
First State Military	1,800,242	866,787	107,514	0	2,900	287,699	0	108,445	3,170,686
First State Montessori	2,593,491	1,238,601	172,015	0	0	106,362	0	425,826	4,536,295
Freire Charter School	1,506,945	709,141	261,776	0	0	167,378	59,010	103,024	2,807,274
Gateway Lab	1,472,660	793,877	20,281	9,963	0	79,329	5,240	452	2,381,801
Great Oaks Charter School	1,155,080	518,738	191,521	0	0	140,466	0	109,244	2,115,048
Kuumba	3,921,826	1,892,982	166,553	0	0	455,229	0	35,031	6,471,620
МОТ	4,960,338	2,533,524	16,288	0	0	737,196	208,735	0	8,456,081
Newark Charter	12,165,606	6,041,197	1,330,436	0	0	1,013,234	313,715	275,214	21,139,402
Odyssey Charter	8,475,353	4,088,829	367,803	0	0	355,429	16,234	530,001	13,833,649
Positive Outcomes	1,142,926	606,790	16,760	762	633	81,159	0	0	1,848,397
Providence Creek	2,241,900	1,056,636	200,068	40,966	0	298,063	0	845	3,838,478
Sussex Academy	3,686,699	1,738,999	0	0	0	303,910	569	21,954	5,752,130
Thomas Edison	2,715,506	1,307,393	78,591	0	0	296,711	41,303	96,009	4,535,512
CHARTER SCHOOL TOTAL	69,571,170	34,332,103	4,467,231	51,691	3,533	6,522,422	828,109	3,261,984	119,034,710

TABLE 39
ACTUAL EXPENSES BY CHARTER SCHOOL
INSTRUCTION
2018-2010

		Empoyee	Contracted		Capital		
District	Salaries	Benefits	Services	Supplies	Outlay	Other	Total
CHARTER SCHOOL							
Academy of Dover	70,595	36,974	114,605	1,240	0	0	223,413
Alonso	115,579	55,665	344,449	7,983	0	0	523,676
Aspira Academy	70,880	39,218	1,197,045	3,186	0	0	1,310,329
Campus Comm	54,887	29,748	42,936	0	0	0	127,57 <sup>.</sup>
Charter of New Castle	0	0	249,991	7,635	0	0	257,62
Charter Sch of Wilm	91,931	42,924	77,751	58	0	0	212,663
DAPSS	0	0	48,138	3,140	0	0	51,278
Delaware Design	0	0	392,686	1,618	0	0	394,304
Delaware Military Academy	0	0	90,831	543	0	87,615	178,989
East Side	0	0	398,447	0	13,710	0	412,157
ECHS at DSU	25,588	12,974	315,423	6,365	0	0	360,350
First State Military	47,059	22,658	188,445	3,698	0	0	261,860
First State Montessori	159,847	76,340	130,173	3,277	0	0	369,637
Freire Charter School	0	0	631,369	1,564	0	0	632,934
Gateway Lab	0	0	686,820	1,590	0	0	688,410
Great Oaks Charter School	41,429	18,606	277,954	6,812	0	0	344,800
Kuumba	1,149	555	185,127	2,637	0	0	189,467
MOT	493,359	251,986	75,153	5,522	0	0	826,02 <sup>2</sup>
Newark Charter	501,481	234,539	281,993	57,922	49,601	0	1,125,536
Odyssey Charter	191,253	92,266	1,276,336	3,305	0	0	1,563,16 <sup>-</sup>
Positive Outcomes	54,388	28,875	184,204	4,252	9,085	0	280,804
Providence Creek	107,536	50,683	561,781	15,194	0	0	735,194
Sussex Academy	64,335	30,347	175,791	9,298	0	0	279,77 <sup>,</sup>
Thomas Edison	74,961	36,091	470,367	6,573	0	0	587,992
CHARTER SCHOOL TOTAL	2,166,257	1,060,449	8,397,816	153,411	72,396	87,615	11,937,944

## TABLE 40 ACTUAL EXPENSES BY CHARTER SCHOOLS SUPPORT SERVICES:STUDENTS

		Empoyee	Contracted		Capital		
District	Salaries	Benefits	Services	Supplies	Outlay	Other	Total
CHARTER SCHOOL							
Academy of Dover	0	0	0	0	0	0	0
Alonso	56,423	27,174	0	0	0	0	83,598
Aspira Academy	70,678	39,105	0	0	0	0	109,782
Campus Comm	45,363	24,586	0	0	0	0	69,949
Charter of New Castle	787,372	389,983	0	11,210	0	0	1,188,565
Charter Sch of Wilm	134,835	62,957	0	0	0	0	197,793
DAPSS	0	0	0	0	0	0	0
Delaware Design	0	0	0	0	0	0	0
Delaware Military Academy	0	0	0	0	0	0	0
East Side	578,241	272,840	0	2,167	0	0	853,248
ECHS at DSU	78,038	39,569	0	0	0	0	117,607
First State Military	132,520	63,806	0	0	0	0	196,326
First State Montessori	70,615	33,725	0	0	0	0	104,341
Freire Charter School	0	0	0	0	0	0	0
Gateway Lab	43,419	23,406	0	0	0	0	66,826
Great Oaks Charter School	0	0	0	0	0	0	0
Kuumba	0	0	0	0	0	0	0
MOT	377,244	192,680	64,087	21,022	0	0	655,033
Newark Charter	238,900	118,636	0	0	0	0	357,536
Odyssey Charter	125,180	60,391	0	0	0	0	185,571
Positive Outcomes	0	0	0	756	0	0	756
Providence Creek	609,898	287,453	0	0	0	0	897,352
Sussex Academy	0	0	0	0	0	0	0
Thomas Edison	0	0	0	0	0	0	0
CHARTER SCHOOL TOTAL	3,348,727	1,636,312	64,087	35,155	0	0	5,084,282

# TABLE 41 ACTUAL EXPENSES BY CHARTER SCHOOL SUPPORT SERVICES: INSTRUCTIONAL STAFF 2018-2019

			8-2019				
		Empoyee	Contracted		Capital		
District	Salaries	Benefits	Services	Supplies	Outlay	Other	Total
CHARTER SCHOOL							
Academy of Dover	189,219	99,103	0	1,797	0	0	290,120
Alonso	0	0	1,828	0	0	0	1,828
Aspira Academy	309,328	171,152	31,244	0	0	0	511,724
Campus Comm	364,364	197,482	103,425	0	0	0	665,271
Charter of New Castle	916,034	453,709	14,891	11,667	0	0	1,396,302
Charter Sch of Wilm	575,011	268,482	284,109	0	0	0	1,127,602
DAPSS	0	0	7,133	0	0	0	7,133
Delaware Design	0	0	25,161	0	0	0	25,161
Delaware Military Academy	0	0	14,175	9,639	0	0	23,814
East Side	970,016	457,696	47,205	3,682	0	0	1,478,599
ECHS at DSU	0	0	0	0	0	0	0
First State Military	0	0	0	0	0	0	0
First State Montessori	0	0	35,046	0	0	0	35,046
Freire Charter School	0	0	27,434	0	0	0	27,434
Gateway Lab	0	0	55,998	0	0	0	55,998
Great Oaks Charter School	862,405	387,300	1,810	65,927	0	0	1,317,441
Kuumba	0	0	10,848	0	0	0	10,848
MOT	0	0	1,557	8,170	0	0	9,727
Newark Charter	303,448	159,523	13,645	3,845	0	0	480,461
Odyssey Charter	1,312,743	633,317	703,048	0	0	2,462	2,651,570
Positive Outcomes	225,699	113,578	6,518	931	0	0	346,727
Providence Creek	55,569	26,970	46,071	0	0	0	128,609
Sussex Academy	0	0	1,578	0	0	0	1,578
Thomas Edison	0	0	0	0	0	0	0
CHARTER SCHOOL TOTAL	6,083,837	2,968,313	1,432,725	105,657	0	2,462	10,592,994

# TABLE 42 ACTUAL EXPENSES BY CHARTER SCHOOL SUPPORT SERVICES: GENERAL ADMINISTRATION 2018-2019

			3-2019				
		Empoyee	Contracted		Capital		
District	Salaries	Benefits	Services	Supplies	Outlay	Other	Total
CHARTER SCHOOL							
Academy of Dover	0	0	0	0	0	0	
Alonso	536,573	258,425	0	0	0	0	794,99
Aspira Academy	0	0	0	0	0	0	
Campus Comm	0	0	0	0	0	0	
Charter of New Castle	0	0	0	0	0	0	
Charter Sch of Wilm	0	0	0	0	0	0	
DAPSS	0	0	0	0	0	0	
Delaware Design	25,313	12,482	0	0	0	0	37,79
Delaware Military Academy	0	0	0	0	0	0	
East Side	0	0	0	0	0	0	
ECHS at DSU	306,848	155,586	0	0	0	0	462,4
First State Military	274,339	132,090	54,790	0	0	0	461,2
First State Montessori	383,505	183,155	0	0	0	0	566,6
Freire Charter School	759,424	357,371	0	0	0	0	1,116,7
Gateway Lab	329,976	177,882	0	0	0	0	507,8
Great Oaks Charter School	248,349	111,532	0	0	0	0	359,8
Kuumba	0	0	0	0	0	0	
МОТ	438,449	223,940	0	9,021	0	0	671,4
Newark Charter	1,015,320	504,191	0	0	0	0	1,519,5
Odyssey Charter	0	0	0	0	0	0	
Positive Outcomes	217,055	120,323	0	0	0	0	337,3
Providence Creek	8,363	3,941	0	0	0	0	12,3
Sussex Academy	0	0	0	0	0	0	
Thomas Edison	1,191,370	573,590	0	0	0	0	1,764,9
CHARTER SCHOOL TOTAL	5,734,882	2,814,509	54,790	9,021	0	0	8,613,20

### TABLE 43 ACTUAL EXPENSES BY CHARTER SCHOOL SUPPORT SERVICES:SCHOOL ADMINISTRATION 2018-2019

		20	)18-2019				
		Empoyee	Contracted		Capital		
District	Salaries	Benefits	Services	Supplies	Outlay	Other	Total
CHARTER SCHOOL							
Academy of Dover	41,424	21,696	750,352	31,561	0	0	845,032
Alonso	73,459	35,379	895,029	44,833	439,900	0	1,488,601
Aspira Academy	56,340	31,172	1,155,119	97,605	0	0	1,340,236
Campus Comm	74,139	40,182	707,091	9,333	0	0	830,746
Charter of New Castle	90,525	44,837	2,609,123	73,833	0	0	2,818,319
Charter Sch of Wilm	0	0	24,379	0	0	0	24,379
DAPSS	0	0	238,059	499	0	0	238,558
Delaware Design	0	0	909,879	33,432	0	0	943,311
Delaware Military Academy	0	0	564,104	14,613	0	0	578,717
East Side	63,999	30,198	496,334	31,425	0	0	621,955
ECHS at DSU	31,038	15,738	26,584	12,897	0	0	86,257
First State Military	104,222	50,181	117,263	24,491	267,452	0	563,609
First State Montessori	72,477	34,614	1,514,170	0	0	0	1,621,260
Freire Charter School	0	0	2,094,710	0	0	0	2,094,710
Gateway Lab	0	0	864,692	6,703	0	0	871,396
Great Oaks Charter School	0	0	2,329,031	261	0	0	2,329,292
Kuumba	0	0	1,590,160	2,562	0	0	1,592,722
MOT	429,275	219,255	482,453	104,785	0	0	1,235,767
Newark Charter	954,064	473,771	701,489	132,321	0	0	2,261,645
Odyssey Charter	376,044	181,417	171,962	88,149	137,789	0	955,363
Positive Outcomes	0	0	153,001	13,103	34,952	0	201,055
Providence Creek	196,675	92,695	512,005	70,651	121,822	0	993,848
Sussex Academy	287,483	135,603	1,530,642	185,394	0	0	2,139,123
Thomas Edison	0	0	1,963,241	51,578	0	0	2,014,819
CHARTER SCHOOL TOTAL	2,851,163	1,406,739	22,400,874	1,030,027	1,001,915	0	28,690,719

## TABLE 44 ACTUAL EXPENSES BY CHARTER SCHOOLS SUPPORT SERVICES:OPERATION AND MAINTENANCE 2018-2019

		Empoyee	Contracted		Capital		
District	Salaries	Benefits	Services	Supplies	Outlay	Other	Total
CHARTER SCHOOL							
Academy of Dover	0	0	0	0	0	0	0
Alonso	299,160	55,873	38,423	38,800	163,040	0	595,295
Aspira Academy	0	0	0	0	0	0	0
Campus Comm	0	0	214,946	0	0	0	214,946
Charter of New Castle	0	0	0	0	0	0	0
Charter Sch of Wilm	0	0	0	0	0	0	0
DAPSS	0	0	0	0	0	0	0
Delaware Design	0	0	0	0	0	0	0
Delaware Military Academy	0	0	0	0	0	0	0
East Side	0	0	0	0	0	0	0
ECHS at DSU	0	0	799,677	0	0	0	799,677
First State Military	0	0	576,250	0	0	0	576,250
First State Montessori	0	0	428,242	0	0	0	428,242
Freire Charter School	0	0	0	0	0	0	0
Gateway Lab	0	0	211,894	0	0	0	211,894
Great Oaks Charter School	0	0	518,422	0	0	0	518,422
Kuumba	0	0	473,656	0	0	0	473,656
МОТ	0	0	1,446,444	0	0	0	1,446,444
Newark Charter	0	0	2,289,257	0	0	0	2,289,257
Odyssey Charter	378,563	163,782	453,272	67,506	219,985	0	1,283,109
Positive Outcomes	0	0	13,727	0	0	0	13,727
Providence Creek	0	0	0	0	0	0	0
Sussex Academy	0	0	0	0	0	0	0
Thomas Edison	0	0	0	0	0	0	0
CHARTER SCHOOL TOTAL	677,723	219,655	7,464,210	106,306	383,025	0	8,850,919

## TABLE 45 ACTUAL EXPENSES BY CHARTER SCHOOL SUPPORT SERVICES: STUDENT TRANSPORTATION

		Empoyee	Contracted		Capital		
District	Salaries	Benefits	Services	Supplies	Outlay	Other	Total
CHARTER SCHOOL					·		
Academy of Dover	39,481	20,678	105,059	0	0	0	165,218
Alonso	24,197	11,654	213,667	0	0	0	249,517
Aspira Academy	0	0	159,087	0	0	0	159,087
Campus Comm	66,974	36,299	20,919	316	0	0	124,508
Charter of New Castle	0	0	455,214	1,791	0	0	457,006
Charter Sch of Wilm	638,717	298,228	7,260	0	0	0	944,205
DAPSS	3,403	1,521	30,981	0	0	0	35,905
Delaware Design	0	0	114,302	0	0	0	114,302
Delaware Military Academy	3,287,371	1,561,195	5,520	0	0	0	4,854,085
East Side	0	0	476,243	7,508	0	0	483,750
ECHS at DSU	49,615	25,158	0	0	0	0	74,773
First State Military	0	0	0	43,040	0	0	43,040
First State Montessori	1,066	509	106,614	0	0	0	108,189
Freire Charter School	0	0	189,243	200	0	0	189,443
Gateway Lab	0	0	87,756	0	0	0	87,756
Great Oaks Charter School	74,988	33,677	230,706	0	0	0	339,371
Kuumba	397,665	191,943	338,765	0	0	0	928,373
MOT	158,963	81,191	129,922	0	0	0	370,076
Newark Charter	191,019	94,853	22,495	0	0	0	308,367
Odyssey Charter	0	0	480,159	0	0	14,898	495,057
Positive Outcomes	23,587	12,522	113,301	0	0	29,484	178,894
Providence Creek	303,881	143,223	247,661	0	0	0	694,765
Sussex Academy	468,015	220,761	61,506	0	0	304	750,587
Thomas Edison	0	0	5,607	0	0	0	5,607
CHARTER SCHOOL TOTAL	5,728,942	2,733,412	3,601,988	52,855	0	44,686	12,161,883

## TABLE 46 ACTUAL EXPENSES BY CHARTER SCHOOL SUPPORT SERVICES: OTHER

	2018-	-2019	
District	Capital Outlay	All Other Costs	Total
CHARTER SCHOOL			
Academy of Dover	0	283,521	283,521
Alonso	0	431,747	431,747
Aspira Academy	0	670,935	670,935
Campus Comm	0	155,104	155,104
Charter of New Castle	0	510,222	510,222
Charter Sch of Wilm	0	0	0
DAPSS	0	23,446	23,446
Delaware Design	0	99,555	99,555
Delaware Military Academy	0	66,954	66,954
East Side	0	279,451	279,451
ECHS at DSU	0	111,770	111,770
First State Military	0	164,881	164,881
First State Montessori	0	32,175	32,175
Freire Charter School	0	230,742	230,742
Gateway Lab	0	8,277	8,277
Great Oaks Charter School	0	0	C
Kuumba	0	0	C
МОТ	0	542,716	542,716
Newark Charter	0	501,370	501,370
Odyssey Charter	0	1,007,949	1,007,949
Positive Outcomes	12,794	64,669	77,463
Providence Creek	0	242,980	242,980
Sussex Academy	0	39,417	39,417
Thomas Edison	0	73,026	73,026
CHARTER SCHOOL TOTAL	12,794	5,540,906	5,553,700

## TABLE 47 ACTUAL EXPENSES BY CHARTER SCHOOL FOOD SERVICES

			2018-2019				
	Fac	ilites Acquisition / (	Construction Servi	ces		Debt Service	
—	Other	Buildings		Total Facilites/	Principal	Interest	Total Debt
District	Costs	& Sites	Equipment	Construction	Of Debt	On Debt	Service
CHARTER SCHOOL							
Academy of Dover	0	0	0	0	0	0	0
Alonso	0	0	0	0	86,460	29,053	115,513
Aspira Academy	0	0	0	0	0	0	0
Campus Comm	0	0	0	0	218,929	116,792	335,721
Charter of New Castle	0	0	0	0	42,368	196,545	238,913
Charter Sch of Wilm	0	0	0	0	0	0	0
DAPSS	0	0	0	0	0	0	0
Delaware Design	0	0	0	0	0	0	0
Delaware Military Academy	0	0	0	0	0	1,099,346	1,099,346
East Side	0	0	0	0	0	0	0
ECHS at DSU	0	0	0	0	147,556	36,318	183,874
First State Military	0	0	0	0	0	190,575	190,575
First State Montessori	0	0	0	0	0	0	0
Freire Charter School	0	0	0	0	0	0	0
Gateway Lab	0	0	0	0	0	0	0
Great Oaks Charter School	0	0	0	0	0	0	0
Kuumba	0	0	0	0	0	0	0
МОТ	0	302,774	0	302,774	201,541	703,302	904,842
Newark Charter	0	275,289	0	275,289	565,000	1,340,000	1,905,000
Odyssey Charter	0	0	0	0	435,000	2,327,219	2,762,219
Positive Outcomes	0	0	0	0	74,307	73,523	147,830
Providence Creek	0	0	0	0	0	0	0
Sussex Academy	0	0	0	0	0	0	0
Thomas Edison	0	0	0	0	0	0	0
CHARTER SCHOOL TOTAL	0	578,063	0	578,063	1,771,161	6,112,673	7,883,833

# TABLE 50 FACILITES ACQUISITION / CONSTRUCTION SERVICES AND DEBT SERVICE BY CHARTER SCHOOL 2018-2019

				2016-2019			
District	Enrollment	ADM		Actual Expenses Per Pupil			
			ADA				
				_ Total	Enrollment	ADM	ADA
CHARTER SCHOOL							
Academy of Dover	272	268	254	3,217,922	11,831	12,007	12,669
Alonso	603	597	597	8,121,128	13,468	13,603	13,603
Aspira Academy	785	800	778	13,372,736	17,035	16,716	17,189
Campus Comm	408	401	385	4,557,463	11,170	11,365	11,838
Charter of New Castle	763	756	722	10,798,519	14,153	14,284	14,956
Charter Sch of Wilm	972	971	939	9,367,561	9,637	9,647	9,97
DAPSS	0	27	26	1,154,768	0	42,769	44,414
Delaware Design	302	304	244	4,934,896	16,341	16,233	20,22
Delaware Military Academy	581	579	551	6,129,872	10,551	10,587	11,12
East Side	422	472	424	7,666,184	18,166	16,242	18,08
ECHS at DSU	393	381	356	4,044,055	10,290	10,614	11,36
First State Military	436	430	430	5,437,871	12,472	12,646	12,64
First State Montessori	560	554	533	7,801,845	13,932	14,083	14,63
Freire Charter School	479	469	469	7,099,331	14,821	15,137	15,13
Gateway Lab	172	172	159	4,880,216	28,373	28,373	30,69
Great Oaks Charter School	441	433	386	7,324,256	16,608	16,915	18,97
Kuumba	661	659	625	9,666,687	14,624	14,669	15,46
МОТ	1,314	1,310	1,274	14,213,275	10,817	10,850	11,15
Newark Charter	2,386	2,382	2,305	29,983,085	12,566	12,587	13,00
Odyssey Charter	1,803	1,797	1,729	21,975,428	12,188	12,229	12,71
Positive Outcomes	120	114	104	3,285,202	27,377	28,818	31,58
Providence Creek	690	688	657	7,543,530	10,933	10,964	11,482
Sussex Academy	795	779	746	8,962,606	11,274	11,505	12,01
Thomas Edison	730	730	694	8,981,917	12,304	12,304	12,942
CHARTER SCHOOL TOTAL	16,088	16,073	15,387	210,520,352	13,086	13,098	13,682

TABLE 48 SUMMARY OF EXPENDITURES PER PUPIL BY CHARTER SCHOOL 2018-2019

Note: part-time students excluded from totals. Current Expenses Adjusted For Within State Tuition (\$3,198,736). ADA=Average Daily Attendance, ADM=Average Daily Membership. Row totals may vary due to rounding. Source: Technology Operations