

2020-2021 ANNUAL CHARTER REPORT

Report Overview

As required by 14 Del. C. § 514, the Delaware Department of Education (DDOE) prepares an annual report for the Governor, General Assembly, and State Board of Education on the success or failure of charter schools and proposes changes necessary to improve or change the charter school program. As required, this report contains:

- a comparison of the per student expenditures of charter schools, considering all funding sources;
- recommendations relating to Delaware education laws, in light of the content of the annual reports submitted pursuant to 14 Del. C. § 513; and,
- the assessment of specific opportunities and barriers relating to the implementation of charter schools' innovations in the broader Delaware public education school system.

14 DE Admin. Code 275 further defines the requirements of this report to include an analysis of all charter schools in relationship to the Performance Framework.

General Charter School Information

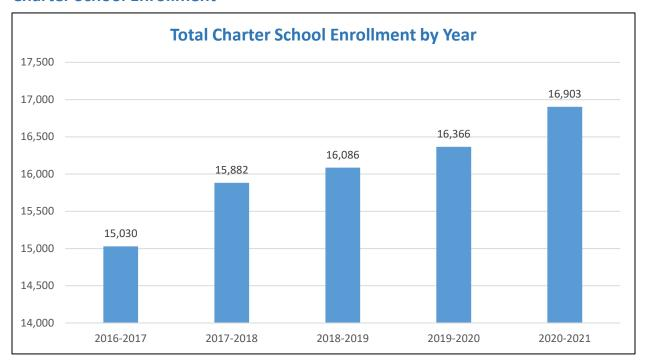
Charter schools are public schools that are designed and operated by educators, parents, community leaders, educational entrepreneurs and others. They are sponsored by local or state education agencies, who monitor their quality and effectiveness and allow them to operate outside of the traditional system of public school districts.

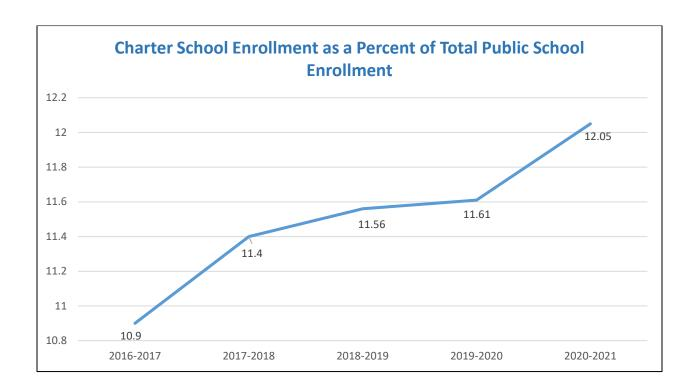
During the 2020-2021 school year, there were twenty-three (23) charter schools in Delaware. Twenty-one (21) of those charter schools were authorized by DDOE with the assent of the State Board of Education, and two were authorized by the Red Clay Consolidated School District. The 2020-2021 charter schools are listed below, along with their authorized enrollment and the year they opened.

	Authorized Enrollment	
Authorized by DDOE	(September 2021)	Year Opened
Positive Outcomes	120	September 1996
East Side Charter School	426	September 1997
Campus Community Charter School	412	September 1998
Thomas Edison Charter School	745	September 2000
Sussex Academy	1,046	September 2000
Kuumba Academy	700	September 2001
Newark Charter School	2,442	September 2001
MOT Charter School	1,420	September 2002
Providence Creek Academy	669	September 2002
Academy of Dover	330	September 2003
Charter School of New Castle	790	September 2006

Las Americas ASPIRA Academy	1,047	August 2011
Gateway Lab School	216	August 2011
Odyssey Charter School	1,955	August 2011
Academia Antonio Alonso	604	August 2014
Early College High School	425	August 2014
First State Montessori	626	August 2014
First State Military Academy	475	August 2015
Freire Charter School	500	August 2015
Great Oaks Charter School	513	August 2015
Sussex Montessori School	260	September 2020
Authorized by Red Clay		
Consolidated School District		
Charter School of Wilmington	970	September 1996
Delaware Military Academy	560	September 2003

Charter School Enrollment





Revenue and Expenditure Comparison

Revenue and expenditure data for charter schools and districts can be found within the Financial Educational Statistics Reports available on the DDOE website (https://www.doe.k12.de.us/site/Default.aspx?PageID=1521). Please note that financial data is lag data and the most recent report covers the 2019-2020 school year. Additional financial information for charter schools and districts can be found on the Delaware Report Card website at https://reportcard.doe.k12.de.us/index.html

Charter School Performance Framework

Charter schools are evaluated annually for their academic, organizational and financial performance using three separate performance frameworks. The Delaware Performance Framework guiding documents can be found on the Delaware Department of Education's Charter School website at https://www.doe.k12.de.us/Page/2626.

Delaware School Success Framework (DSSF)

*As a result of the waiver granted to Delaware by the U.S. Department of Education on April 6, 2021, all accountability requirements were waived for the 2020-2021 school year. Therefore, this section has not been updated from last year's report.

Delaware operates under the belief that all schools benefit from continuous improvement – including those that receive exceeds expectations ratings – to best support all students. The Delaware School Success Framework (DSSF) outlines the accountability standards by which all Delaware public schools are measured. This state- and school-level data helps identify each school's needs and determine how best to support students across the state. The DSSF measures the following areas to determine school success:

- Academic achievement Proficiency for ELA and math (grades 3-8 and 11)
- Academic progress Growth in ELA and math (grades 4-8); includes growth of the lowest and highest performing students in a school
- School quality/student success On-track attendance (K-12), science proficiency (grades 5, 8 and biology), social studies proficiency (grades 4, 7 and 11), college/career preparedness (grades 9-12), and on-track in 9th grade
- Graduation rates 4-year, 5-year and 6-year adjusted cohort graduation rates
- English language proficiency (ELP) Progress toward English language proficiency (grades 1-12)

School academic data is published on the Delaware School Report Card website at https://reportcard.doe.k12.de.us/

Organizational Performance Framework

The purpose of the Organizational Performance Framework is to provide each charter school and the public a useful annual assessment of the school's organizational soundness, public stewardship and fulfillment of legal obligations. The Organizational Performance Framework seeks to provide information regarding these key questions:

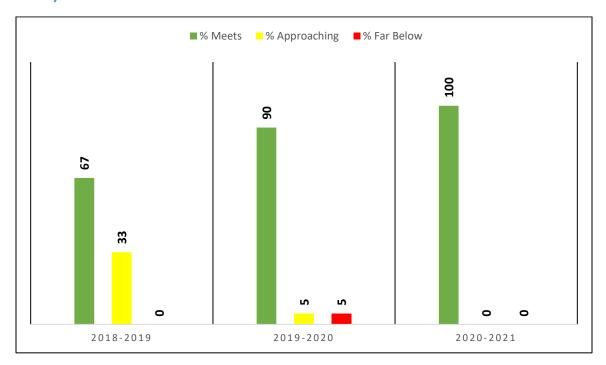
- Is the school organizationally sound and well operated?
- Is the school fulfilling its legal obligations, fiduciary duties and sound public stewardship?
- Is the school meeting its obligations and expectations for appropriate access, education, support services, and outcomes for students with disabilities?

The overall Organizational Performance Framework is broken down into four metrics or indicators that include ten separate measures. These metrics/indicators and measures include:

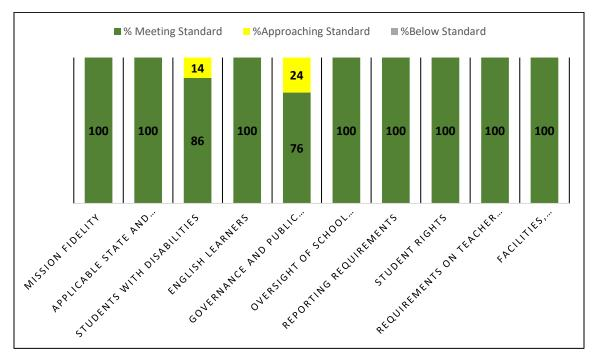
- 1. Education Program
 - a. Mission Fidelity
 - b. Applicable State and Federal Requirements
 - c. Students with Disabilities (SWDs)
 - d. English Learners (ELs)
- 2. Governance and Reporting
 - a. Governance and Public Stewardship
 - b. Oversight of School Management
 - c. Reporting Requirements
- 3. Students and Staff
 - a. Student Rights
 - b. Requirements on Teacher Certification and Hiring Staff
- 4. Facilities, Transportation, Health, and Safety

Individual school Organizational Framework reports can be found on the Delaware Department of Education's Charter School website at https://www.doe.k12.de.us/Page/2631.

Organizational Performance Framework – Overall Ratings, 2018/2019 – 2020/2021



2020-2021 Organizational Framework – Individual Indicators



Financial Performance Framework

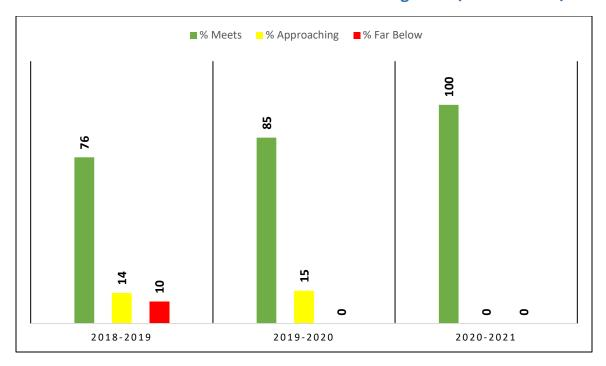
Charter schools have the autonomy to manage their financials consistent with state and federal law; however, authorizers must ensure that the schools they authorize are financially stable. Authorizers, determine whether that school is academically and operationally sound, and also financially viable, leading to renewal or non-renewal of a charter.

The purpose of the Financial Performance Framework is to provide key data to assess the financial health and viability of charter schools and to determine whether deeper analysis or monitoring is required. Through a set of nine interconnected metrics, the Financial Framework analyzes the current state of charter schools while taking into account the school's financial trends over a period of time. The measures are designed to be complementary and together, they provide a lens into a school's near-term financial situation, historic trends, and future viability.

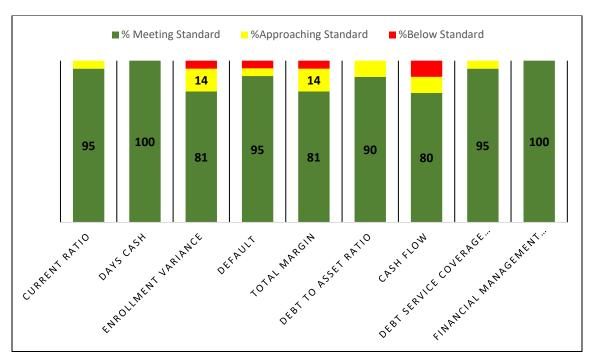
The Financial Performance Frameworks are measured as Near-Term Indicators, Sustainability Indicators, and Financial Management and Oversight Indicators.

- 1. Near-Term Metric/Indicators
 - a. Current Ratio
 - b. Days Cash
 - c. Enrollment Variance
 - d. Default
- 2. Sustainability Metric/Indicators
 - a. Total Margin
 - b. Debt to Asset Ratio
 - c. Cash Flow
 - d. Debt Service Coverage Ratio
- 3. Financial Management and Oversight Metric/Indicators
 - a. Financial Management and Oversight

Financial Performance Framework – Overall Ratings 2018/2019 – 2020/2021



2020-2021 Financial Framework – Individual Indicators



Innovation and Collaboration

Each charter school highlights innovative practices as a part of their annual reports that can be found at http://www.doe.k12.de.us/page/2654.

Policy Recommendations

The Department recommends the following regulation amendments:

- Reg. 275, 3.0 Application Process
 - o Modify 3.3 to eliminate paper copies and require electronic submission only.
- Reg. 275, 9.0 Modifications of Charters
 - Excluding 9.8.1.5 (offer services at another site), require major modification requests to be filed between November 1st and December 31st to increase efficiency.
- Reg. 275 Department's Annual Charter Report
 - o Change the submission date from February 1st until April 1st to ensure that all relevant information is available.

The Department recommends the following Delaware Code amendments:

- 14 Del. C. § 513 Reporting and oversight.
 - Change the submission date in (a) to February 1st to ensure that all relevant information is available.
- Delete § 514 State reports on the charter school program.
 - O The information required for this report is now available online. At the time the annual report was established there were not published performance frameworks, robust and informative annual reports from charter schools, nor an accountability dashboard included in the school report card website. With the improvements to reporting and the transparency of that information, this report has become a redundant regurgitation of the information already available from those other sources.